Challenges for MS Nurses

Bernadette Porter MBE

Consultant Nurse

NHS Innovation Fellow





Disparity of:

- Access
- Availability
- Standards of specialised MS nursing care across Europe

MS Nurses as Champions and Leaders

Create standards for MS care in the region

 Work with patients and stakeholders to create and test new models of care

 Champion effective communication systems and data collection in practice





Clinical Commissioning Groups

- 1. NHS Barnet 8.NHS Tower Hamlets
- 2. NHS Camden 9.NHS Newham
- 3. NHS Islington 10. NHS Waltham Forest
- 4. NHS Enfield 11. NHS Barking and Dagenham
- 5. NHS East and North Herts 12. NHS Redbridge
- 6. NHS Haringey 13. NHS Havering
- 7. NHS City and Hackney 14. NHS Herts Valley



- 1. University College London Hospitals NHS FT (Queen Square)
- 2. Royal Free London NHS FT (and Barnet and Chase Farm Hospital)
- 3. Bart's Health NHS Trust (and Whipps Cross and Newham hospitals)
- 4. Barking, Havering and Redbridge NHS Trust
- 5. Homerton Hospital NHS FT
- 6. Whittington Hospital NHS Trust
- 7. North Middlesex University Hospital NHS Trust

Collect evidence





ICD-10 is a new code set for reporting medical diagnoses & inpatient procedures.







Key Messages:

Admissions and costs are increasing across region

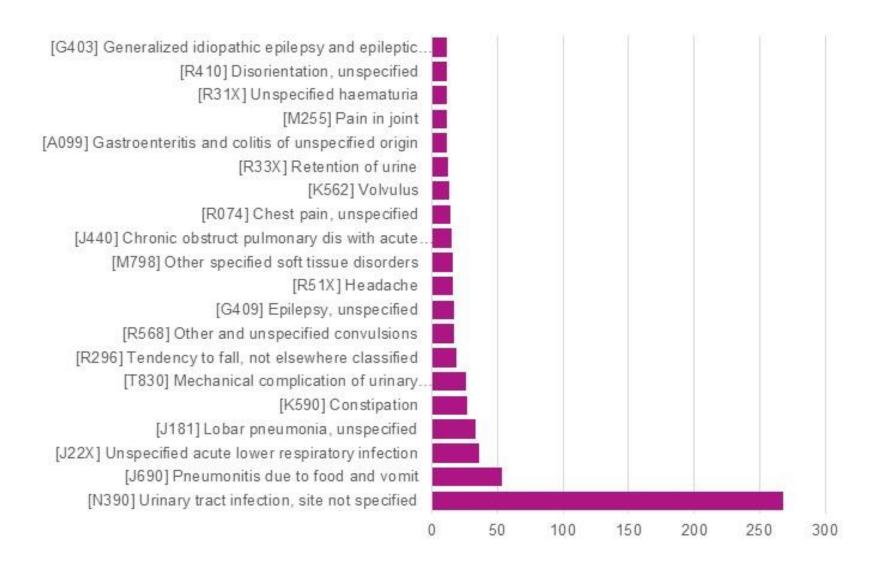
Numbers of people admitted for a day are increasing

Patients travel a lot across the region

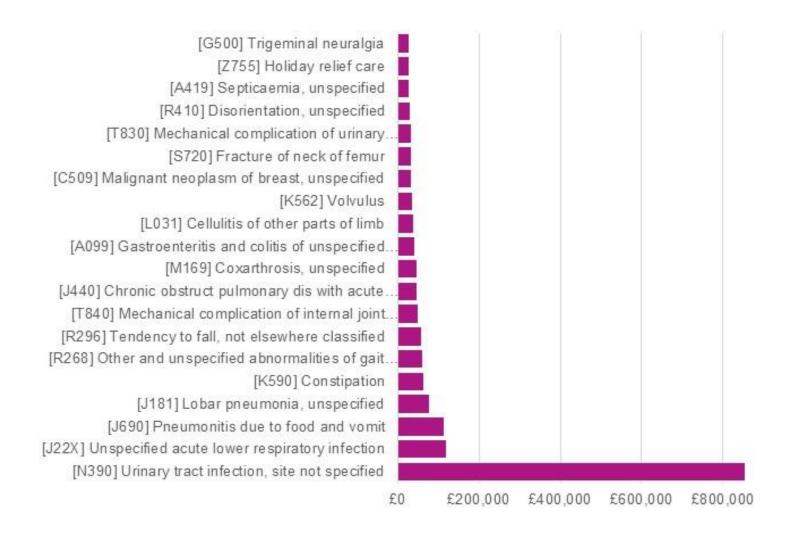


- The main reason that people with MS had unplanned admission was for treatment of urinary tract infections
- The costs of urinary tract infections in 2012/13 potentially attributed to people with MS was huge
- These costs are only for patients admitted into the hospital other costs such as social care, days off work etc are not quantifiable

What were the top 20 conditions that people with MS needed unplanned admissions for?



How much did these unplanned admissions cost



Patient & Service Co-Design

MS Nurses leading user involvement co-design







Develop stakeholder best practice statements



















Welcome to

BRILLIANT BOROUGH

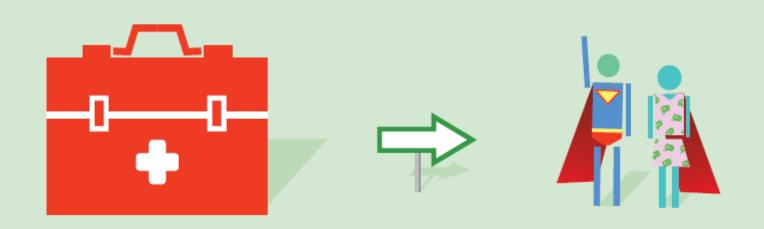
Freddie Yauner and Bernadette Porter







Can we create health toolkits that empower patients?



Confidence College



ls it a

Relapse?

You are the expert of your body and how it feels - learn how to recognise a Relapse



Know your **Bladder**

Watch our films that teach you about the bladder, Urinary Tract Infections and MS



Better plans

Better care

Make sure your needs are at the centre of conversations about your care







CREATE NEW MODELS OF CARE

STAGE 1: ELECTRONIC CRISIS MANAGEMENT PLAN







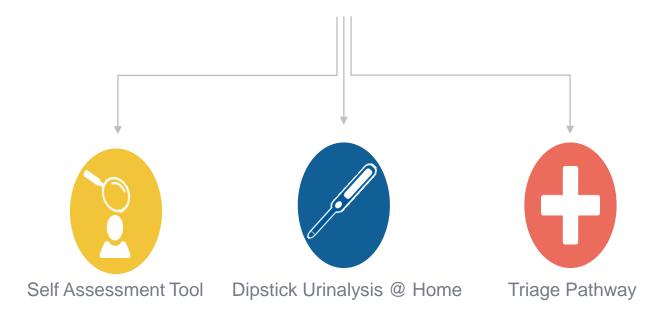
These records contain a crisis management plan for:

- Acute Relapse
- Urinary Tract Infection

URINARY TRACT INFECTION CRISIS MANAGEMENT PLAN



URINARY TRACT INFECTION DETECTION METHODS



URINARY TRACT INFECTIONS

NEURORESPONSE AND 111 PROVIDE TRIAGE PATHWAY

